# Maine Charter School Commission



#### **ANNUAL MONITORING REPORT 2019-2020**

### January 2021

(Amended May 2021 to Include data that were not available when the report was approved by the Commission in January 2021 – Amended information is included in bold, italic font inside the report)

The Maine State Charter School Commission will provide thoughtful stewardship in authorizing and monitoring public charter schools consistent with State statutes to create unique, high-quality learning options for Maine students.

MeVA Annual Monitoring Report – Approved 1/12/21 (Amended Report Approved 5/11/21)

#### January 2021

In summer 2020, after Maine Virtual Academy's new 5-year charter contract was finalized and signed, the Maine Charter School Commission Review Team reviewed additional data provided by the Maine Virtual Academy. Information gathered from documents was used to determine the extent to which the school has met its contracted performance targets. This report addresses the school's performance relative to the performance framework.

In March of 2020, due to the COVID-19 virus, the school year was abruptly interrupted by the need for schools to close their facilities and continue the remainder of the school year via remote instruction. The Maine Charter School Commission realizes that these months were stressful and difficult for students, teachers, and families, and that the learning and assessments completed during this time were likely affected by the situation. The Maine Charter School Commission will take circumstances into consideration when reviewing data and making high-stakes decisions.

Commission Liaison to the School	Nichi Farnham
MCSC Executive Director	Bob Kautz
MCSC Director of Program Management	Gina Post
Consultant	Dr. Joe Mattos
Consultant	Joe Drago, CPA
MDOE Special Services	Dr. Roberta Lucas

School's Mission	Maine Virtual Academy's (MeVA) mission is to develop each student's full
	potential with learner-centered instruction, research-based curriculum
	and educational tools and resources to provide a high-quality learning
	experience for grade 7-12 students who are in need of alternative
	educational options. MeVA will develop an Individualized Learning Plan
	(ILP) with specific learning goals to meet each student's needs.
School's Vision	MeVA will be a leading 21st century public charter school in Maine and
	will improve student learning outcomes through individualized
	instruction, as evidenced by student academic proficiency, student
	academic growth, post-secondary readiness, and the demonstration of
	21st century skills such as critical thinking, problem solving, and self-
	direction. MeVA will empower students to acquire the academic and life
	skills needed to succeed in post-secondary education and career
	opportunities. Our graduates will be prepared for college or other
	postsecondary career training opportunities.

# Section 1: School Information

School Name	Maine Virtual Academy	
Address	6 East Chestnut Street, Suite 230, Augusta, ME 04330	

#### **Governing Board**

Board President	Amy Carlisle
Board Secretary	Peter Mills
Board Treasurer	Ed LeBlanc
Board Member	Donna Pelletier
Board Member	Kim Whitman

#### **Administrative Team**

Head of School	Dr. Melinda Browne
Special Education Administrator	Dr. Melinda Browne
Program Manager of Operations	Stephanie Emery
Academic Administrator	Donald Fournier

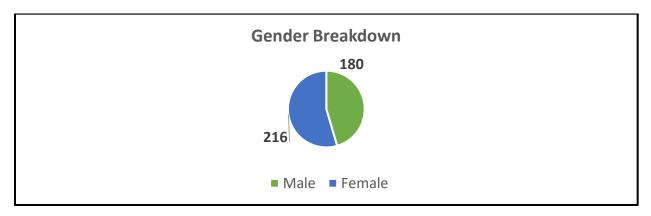
Year Opened	2015
Years in Operation	6
Number of Sending Districts*	110
Grades Served	7-12
Current Enrollment*	430
Students on Waiting List*	254

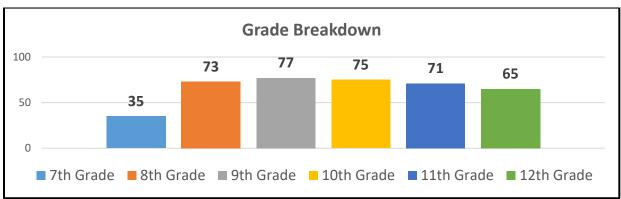
<sup>\*</sup>As of October 1, 2020, certified enrollment data

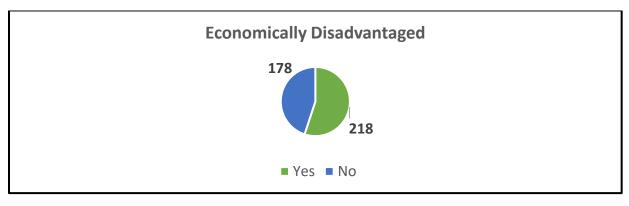
Section 2: Indicator Summar	y Table				
Indicator	Exceeded	Met	Partially Met	Did Not Meet	Other
Student Academic Proficiency (See	Page 6)				
Target 1					*
Target 2					*
Target 3					*
Student Academic Growth (See Pag	e 6)				
Target 1			х		
Target 2			Х		
Target 3a		Х			
Target 3b	Х				
Target 4a		Х			
Target 4b	Х				
Achievement Gaps (See Page 7)					
Target 1					*
Target 2		Х			
Student Attendance (See Page 7)					•
Target 1		Х			
Target 2		Х			
Target 3	Х				
Student Enrollment (See Page 8)			1		L
Target 1		Х			
Target 2		Х			
Post-Secondary Readiness (See Pag	e 8)		1		l
Target 1			Х		
Target 2			Х		
Target 3	Х				
Target 4	Х				
Financial Performance and Stability	(See Page 9)		1		L
Target 1		Х			
Target 2		Х			
Target 3		Х			
Governance Board Performance an	d Stewardship	(See Page 10)	1		L
Target 1	X				
Target 2		Х			
Adequacy of Facilities Management	t (See Page 10				
Target 1		Х			
Target 2		Х			
School Social and Academic Climate	e (See Page 11				
Target 1		Х			
Target 2	Х				
Target 3		Х			
Target 4	Х				
Target 5		Х			
		L	<u> </u>	l .	·

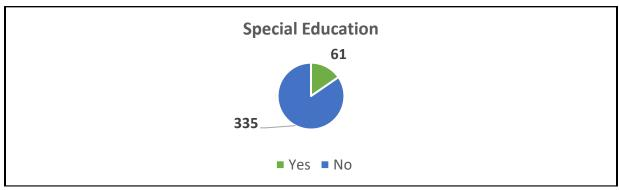
<sup>\*</sup>Due to COVID-19 and school facility closures, many assessments and evaluations were not given

# Section 3: Demographics 2019-2020









# Section 4: Student Academic Proficiency

Measure	Target	Results	
Percentage of students scoring in	At least 50% of students will	N/A: Due to the	NA
the meets and exceeds categories	meet or exceeds state	COVID-19 pandemic,	
of the MEA in ELA	expectations on the MEA in	the Maine Department	
	ELA.	of Education applied	
Percentage of students scoring in	At least 40% of students will	for, and received,	NA
the meets and exceeds categories	meet or exceeds state	waivers that eliminate	
of the MEA in math	expectations on the MEA in	state assessment	
	math.	requirements for this	
Percentage of students scoring in	At least 50% of students will	year.	NA
the meets and exceeds categories	meet or exceeds state		
of the MEA in science	expectations on the MEA in		
	science.		

# Section 5: Student Academic Growth

Measure	Target	Results	
Students will show	Students will show progress in their	73% of students	Partially Met
progress in their learning	learning through growth in their	showed growth on	
through growth in their	NWEA RIT scores from fall to spring	NWEA scores from fall	
NWEA scores in ELA	of each school year.	to spring.	
reading from fall to spring			
of each school year.			
Students will show	Students will show progress in their	76% of students	Partially Met
progress in their learning	learning through growth in their	showed growth on	
through growth in their	NWEA RIT scores from fall to spring	NWEA scores from fall	
NWEA scores in math	of each school year.	to spring.	
from fall to spring of each			
school year.			
Growth on NWEA as	School will meet goal of 70% of	60.9% of eligible	Met
measured by projected	eligible <sup>1</sup> students meeting their	students met their	
growth on MAP	projected growth on NWEA ELA	projected growth on	
assessment	reading by the end of the school	NWEA ELA reading	
	year 2021–2022.	from fall to spring.	
		83% of eligible	Exceeded
		students met their	
		projected growth on	
		NWEA ELA reading	

<sup>&</sup>lt;sup>1</sup> Eligible is defined as having both a fall and spring score for students in grades k-10

		from fall to spring within one standard deviation.	
Growth on NWEA as measured by projected growth on MAP assessment	School will meet goal of 70% of eligible students will meet their projected growth on NWEA math by the end of the school year 2020-2021.	63.9% of eligible students met their projected growth on NWEA math from fall to spring.	Met
		81.3% of eligible students met their projected growth on NWEA math from fall to spring within one standard deviation.	Exceeded

# Section 6: Achievement Gaps

Subgroups must have at least ten students to be reportable. Subgroups may not be combined to create a super-subgroup.

Measure	Target	Results	
Achievement gaps in proficiency between major subgroups on the Maine state assessment	The school will provide evidence of closing achievement gaps between major subgroups (EL, special education, gender, ED, 504, ethnic and racial minorities).	N/A: Due to the COVID-19 pandemic, the Maine Department of Education applied for, and received, waivers that eliminate state assessment requirements for this year.	NA
Achievement gaps in growth between major subgroups on the NWEA	The school will provide evidence of closing achievement gaps between major subgroups (EL, special education, gender, ED, 504, ethnic and racial minorities).	Subgroups are performing similarly to comparison groups	Met

# Section 7: Student Attendance

Measure	Target	Results	5
Chronic absenteeism	Schools will have 10% or fewer	9% of students were	Met
	students classified as	chronically absent as	
	chronically absent on the last	of the last day of	
	day of school.	school.	
Average Daily Attendance	Schools will have an average	The average daily	Met
	daily attendance rate in grades	attendance rate was	
	pre-k – 8 of 93% or higher.	96.53%.	
Average Daily Attendance	Schools will have an average	The average daily	Exceeded
	daily attendance rate in grades	attendance rate was	
	9–12 of 91% or higher.	97.64%.	

# Section 8: Student Enrollment

Measure	Target	Results	
Enrollment throughout the school year	85% or more of eligible students enrolled on the last day of school will be the same students who were enrolled on state student count day <sup>2</sup>	85% of eligible students enrolled on the last day of school were the same students who were enrolled on state student count day.	Met
Recurrent enrollment from one year to the next	85% or more of eligible students enrolled on the last day of school will have completed an Intent to reenroll form for the next school year.	89% of eligible students enrolled on the last day of school completed an Intent to reenroll form for the next school year	Met

# Section 9: Post-Secondary Readiness

Measure	Target	Results	
4-year high school graduation rate (current cohort)	Schools will meet MDOE annual goal: 2020 –87.74%	64.1% 4-year graduation rate	Partially Met
5 and 6-year average high school graduation rate (previous 2 years' cohorts averaged)	Schools will meet MDOE annual goal: 2020 – 89.74%	64.1% 5 and 6-year graduation rate	Partially Met

<sup>&</sup>lt;sup>2</sup> State student count day is October 1.

Of students in their graduating year, percent participation in post-secondary readiness opportunities	At the end of their graduating year, 70% of each schools' eligible <sup>3</sup> students will have participated in at least one post-secondary activity such as (and not limited to) college course, Advanced Placement course, certificate program, or internship.	100% of students in their graduating year participated in post-secondary readiness opportunities.	Exceeded
Success rate of students participating in post-secondary readiness opportunities	70% of the school's students who participated in at least one post-secondary activity such as (and not limited to) college course, Advanced Placement course, certificate program, or internship will complete it successfully <sup>4</sup> .	100% of students participating in post-secondary readiness opportunities were successful.	Exceeded

# Section 10: Financial Performance and Stability

Measure	Target	Results	
Near Term Measures	School evaluates its Near-	Near-Term Financial Health	Healthy/Met
a) Current Ratio	Term Financial Health using	was reviewed by the	
b) Unrestricted Days Cash on	the Financial Performance	Commission using the	
Hand	and Stability outline provided	Financial Performance and	
	by the Commission.	Stability outline.	
Sustainability Measures	School evaluates its Financial	The Financial Sustainability	Healthy/Met
a) Total Margin	Sustainability using the	was reviewed by the	
b) Debt to asset ratio	Financial Performance and	Commission using the	
	Stability outline provided by	Financial Performance and	
	the Commission.	Stability outline.	
The school has an annual	Unmodified opinion on	The Board has engaged a	Healthy/Met
financial audit conducted.	[consolidated] financial	firm to conduct the FY20	
audit and management letter	statements: no material	financial audit of the school.	
are submitted to the	weaknesses, significant	The Audit Report and	
commission. audit has no	deficiencies or reportable	Management Letter will be	
material findings or	instances of noncompliance	reviewed.	
misstatements.	and other matters identified		

<sup>&</sup>lt;sup>3</sup> Students not excluded via IEP or other individual plan

<sup>&</sup>lt;sup>4</sup> Successfully is defined as a passing grade, meeting appropriate standards, or other clearly defined measure of success.

in the other information accompanying the auditor's report on financial statements or in the auditor's report on	
internal control over financial	
reporting and on compliance	
and other matters.	

#### Section 11: Governance Board Performance and Stewardship

Measure	Target	Results	
Public Accountability:	The Governing Board will	The Governing Board	Exceeded
Transparent, responsive, and	hold a minimum of 6	held 12 meetings	
legally compliant Board	meetings per school year⁵.	during the school year.	
operation.			
Public Accountability:	Timely <sup>6</sup> publication of Board	Board meeting	Met
Transparent, responsive, and	meeting agenda and	agendas and minutes	
legally compliant Board	minutes upon approval.	were timely published.	
operation.			

# Section 12: Adequacy of Facilities Management

Measure	Target	Results	
Meet Local and State	The school certifies that its	The school certified	Met
requirements	facility (or facilities) meet all	that its facility (or	
	local and state	facilities) meet all local	
	requirements for public	and state	
	school facilities.	requirements for	
		public school facilities.	
Capital Improvement Plan	The school has a current	The school has a	Met
	capital improvement plan	current capital	
	approved by its governing	improvement plan	
	board.	approved by its	
		governing board.	

<sup>&</sup>lt;sup>5</sup> A school year is July 1 – June 30

 $<sup>^{6}</sup>$  Timely is defined as posting agenda a minimum of 5 days before the meeting and for minutes, posting within 5 days of approval.

#### Section 13: School Social and Academic Climate

Measure	Target	Results	
Reporting of behavior incidents	The school will follow the Maine DOE required	The school reported incidents of behavior	Met
	reporting for incidents of	as required by Maine	
	behavior.	DOE.	
Panorama Survey- Family	40% of families will	60% of families	Exceeded
Participation	participate in the	participated in the	
	Panorama survey.	Panorama survey.	
Panorama Survey- Student	65% of eligible students	68% of eligible	Met
Participation	will participate in the	students participate in	
	Panorama survey. <sup>7</sup>	the Panorama survey.	
Panorama Survey- Teacher/Staff	70% of teachers/staff will	100% of teachers/staff	Exceeded
Participation	participate in the	participated in the	
	Panorama survey.	Panorama survey.	
Panorama Survey	Annually, the school will	The school reviewed	Met
	review its spring	its Panorama	
	Panorama Education	Education survey	
	results and develop an	results and developed	
	action plan for the	an action plan to	
	following school year to	address areas for	
	address areas for	continued	
	continued improvement.	improvement and	
	Plan and outcome will be	submitted the plan to	
	submitted to the	the Commission in	
	Commission in September.	September 2019 as	
		required.	

#### Section 14: Mission and Vision Implementation Evidence and Results

(See Page 2 for School's Mission and Vision)

The 2019-20 school year provided an opportunity to demonstrate the continuity and value of (secondary) virtual education by successfully implementing its mission and vision during the public health crisis (COVID-19). MEVA operated in accordance with its school calendar, academic schedule, and grading schemes, despite the significant disruptions. Specific evidence includes the following:

MEVA administered the spring NWEAs and achieved strong growth performance results.

<sup>&</sup>lt;sup>7</sup> Students in grades 3 and up are eligible to participate in the Panorama Education surveys.

- MEVA administered the Spring 2020 Panorama Survey and achieved strong participation.
- MEVA conducted monthly governing board meetings and posted agendas and minutes as scheduled.
- MEVA improved its student attendance and retention.

#### Section 15: Commendations and Considerations

#### **Commendations**

- MEVA reported that 100% of students in their graduating year participated in postsecondary opportunities.
- MEVA reported that enrollment throughout the year, as well as recurrent enrollment from one year to the next, both were at 85% or higher.
- On the NWEA, 83% of eligible students met the projected RIT growth in ELA and 81.3% of eligible students met the projected RIT growth in math, which exceeded the 70% target.
- There was a high rate of participation by all groups in the Panorama education survey.

#### Considerations

- MEVA should continue to address and improve average daily attendance rates.
- MEVA should closely review the Plimpton Graduate Study Report to identify areas of improvement; for example: career and/or college readiness, career development curriculum and post-graduate career guidance, and mastery of high standards for graduation.
- MEVA should review and address the recommendations presented in its 2020 External Evaluation Report.